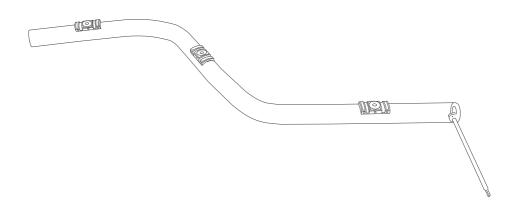


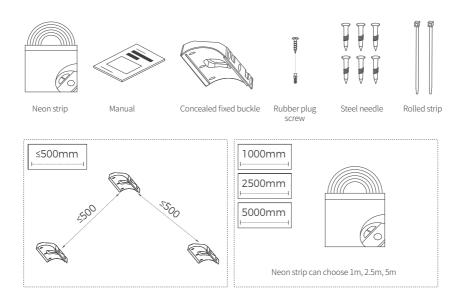
Installation Manual

NNR25 Concealed accessories V1.1

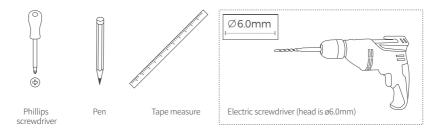


Please read this manual carefully before installation, and install the product in the correct way. Please keep it after reading, so that all users of this product can check it at any time.

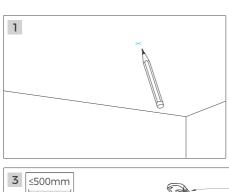
Prepare materials

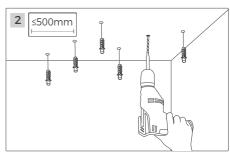


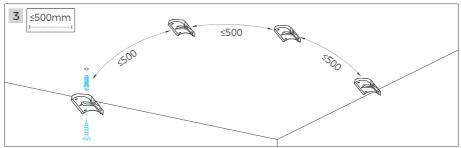
% Installation tools

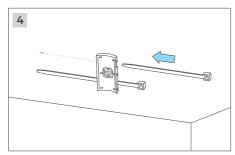


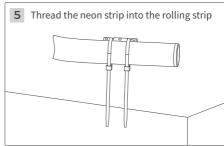
☐ Installation Steps

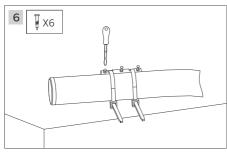


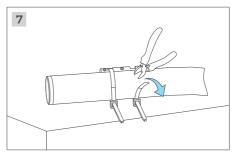


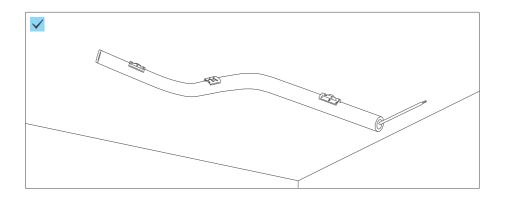












Parameters

| Code | Wire length | Load bearing | Outlet | Adaptation model |
|----------------|-------------|--------------|--------|----------------------|
| | | | | NNR25-XXCSN050CC0100 |
| AS-NNR25DCX-XX | / | 4kg | Side | NNR25-XXCSN050CC0250 |
| | | | | NNR25-XXCSN050CC0500 |



Tel: +86-755-2923-1888
E-mail: colors@colorsled.com
Web: www.colorsled.com

Add: Building A5, Qixing Wisdom Park, Shiyan Youth Road,

Bao'an District, Shenzhen, China

